

6A, 600V - 1000V Standard Bridge Rectifier

FEATURES

- AEC-Q101 qualified available
- Thin Single-in-line low profile package ideal for compact required circuit
- Glass passivated chip junction
- High surge current capability
- UL Recognized File # E-326243
- RoHS Compliant
- Halogen-free according to IEC 61249-2-21

APPLICATIONS

- Switching mode power supply
- Adapters
- Lighting application

MECHANICAL DATA

- Case: KBJL
- Molding compound meets UL 94V-0 flammability rating
- Terminal: Matte tin plated leads, solderable per J-STD-002
- Meet JESD 201 class 2 whisker test
- Mounting torque: 0.56 N⋅m maximum
- Polarity: As marked
- Weight: 2.60g (approximately)

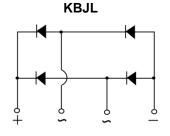
KEY PARAMETERS					
PARAMETER	VALUE	UNIT			
I _F	6	Α			
V_{RRM}	600 - 1000	V			
I _{FSM}	150	Α			
T_{JMAX}	150	°C			
Package	KBJL				
Configuration	Quad				











ABSOLUTE MAXIMUM RATINGS (T _A = 25°C unless otherwise noted)						
PARAMETER		SYMBOL	TS6KL60	TS6KL80	TS6KL100	UNIT
Marking code on the device			TS6KL60	TS6KL80	TS6KL100	
Repetitive peak reverse voltage		V_{RRM}	600	800	1000	V
Reverse voltage, total rms value		V _{R(RMS)}	420	560	700	V
Forward current		I _F	6		Α	
Surge peak forward current, single half	t = 8.3ms	I	150			Α
sine-wave superimposed on rated load	t = 1.0ms	I _{FSM}	280			Α
Rating for fusing (t<8.3ms)		l ² t	93.37			A ² s
Junction temperature		TJ	- 55 to +150			°C
Storage temperature		T _{STG}	- 55 to +150			°C



Taiwan Semiconductor

THERMAL PERFORMANCE					
PARAMETER	SYMBOL	TYP	UNIT		
Junction-to-ambient thermal resistance	$R_{\Theta JA}$	7	°C/W		
Junction-to-case thermal resistance	R _{eJC}	2	°C/W		

Thermal Performance Note: Units mounted on 4" x 6" x 0.25" Al-plate

ELECTRICAL SPECIFICATIONS (T _A = 25°C unless otherwise noted)					
PARAMETER	CONDITIONS	SYMBOL	TYP	MAX	UNIT
Forward voltage per diode ⁽¹⁾	I _F = 3A,T _J = 25°C	V _F	-	1.05	V
Reverse current @ rated V _R per diode ⁽²⁾	T _J = 25°C	I _R	-	5	μA
	T _J = 125°C		-	150	μA

Notes:

- 1. Pulse test with PW = 0.3ms
- 2. Pulse test with PW = 30ms

ORDERING INFORMATION					
ORDERING CODE ⁽¹⁾⁽²⁾	PACKAGE	PACKING			
TS6KLx	KBJL	20 / Tube			
TS6KLxH	KBJL	20 / Tube			

Notes:

- 1. "x" defines voltage from 600V(TS6KL60) to 1000V(TS6KL100)
- 2. "H" means AEC-Q101 qualified



CHARACTERISTICS CURVES

 $(T_A = 25^{\circ}C \text{ unless otherwise noted})$

Fig.1 Forward Current Derating Curve

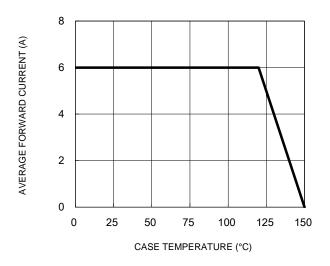


Fig.3 Typical Reverse Characteristics

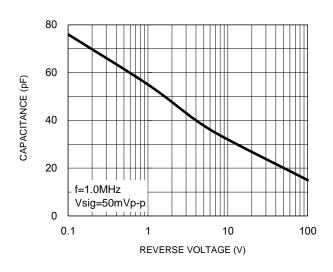
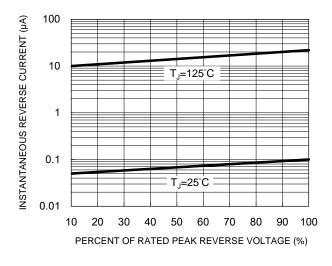


Fig.2 Typical Junction Capacitance

Fig.4 Typical Forward Characteristics



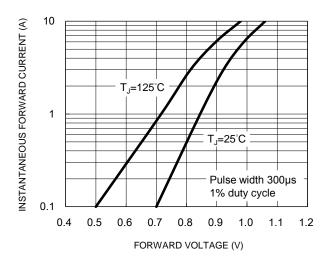
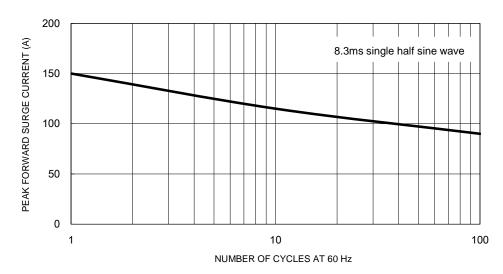


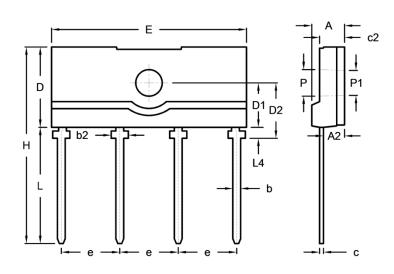
Fig.5 Maximum Non-Repetitive Forward Surge Current





PACKAGE OUTLINE DIMENSIONS

KBJL



DIM.	Unit	(mm)	Unit (inch)		
DIWI.	Min.	Max.	Min.	Max.	
Α	4.00	4.40	0.157	0.173	
A2	2.50	2.90	0.098	0.114	
b	0.90	1.10	0.035	0.043	
b2	2.10	2.30	0.083	0.091	
С	0.30	0.70	0.012	0.028	
c2	3.00	3.40	0.118	0.134	
D	10.00	10.60	0.394	0.417	
D1	5.50	5.90	0.217	0.232	
D2	6.90	7.30	0.272	0.287	
E	24.70	25.30	0.972	0.996	
е	7.30	7.70	0.287	0.303	
Н	24.90	25.50	0.980	1.004	
L	14.40	15.40	0.567	0.606	
L4	1.20	1.60	0.047	0.063	
Р	3.30	3.50	0.130	0.138	
P1	3.10	3.30	0.122	0.130	

MARKING DIAGRAM



P/N = Marking Code

G = Green Compound

YWW = Date Code F = Factory Code



Taiwan Semiconductor

Notice

Specifications of the products displayed herein are subject to change without notice. TSC or anyone on its behalf, assumes no responsibility or liability for any errors or inaccuracies.

Purchasers are solely responsible for the choice, selection, and use of TSC products and TSC assumes no liability for application assistance or the design of Purchasers' products.

Information contained herein is intended to provide a product description only. No license, express or implied, to any intellectual property rights is granted by this document. Except as provided in TSC's terms and conditions of sale for such products, TSC assumes no liability whatsoever, and disclaims any express or implied warranty, relating to sale and/or use of TSC products including liability or warranties relating to fitness for a particular purpose, merchantability, or infringement of any patent, copyright, or other intellectual property right.

The products shown herein are not designed for use in medical, life-saving, or life-sustaining applications. Customers using or selling these products for use in such applications do so at their own risk and agree to fully indemnify TSC for any damages resulting from such improper use or sale.